INDIAN WELLS CITY COUNCIL May 18, 2023



To: City Council

From: Finance Department

Prepared by: Ruby D. Walla, Assistant Finance Director

Subject: City Treasurer's Report for March 2023

RECOMMENDED ACTION:

Council **RECEIVES** and **FILES** the City Treasurer's Report for March 2023.

DISCUSSION:

Attached are the monthly cash balance and investment reports for March 2023. Investments reflected in this report are "Marked-to-Market," meaning the market value of the City's investments is updated monthly. This method provides a clear depiction of the City's portfolio's value subject to the investment market's performance. As a result, the City of Indian Wells maintains prudent fiscal reserves and minimizes un-invested cash.

Cash and Investments

As of March 31, 2023:

- The City's cash and investments totaled \$84,123,783.46
- The City's portfolio earned a 1.971% rate of return.

Treasurer's Certification

- <u>Compliance</u> The City Treasurer certifies that the City's cash and investments presented in this Report comply with the City's investment policy and with the legal requirements of the State of California Government Code section 53600.
- <u>Liquidity</u> The City Treasurer certifies that the City's portfolio is sufficient to meet
 its financial obligations for the next six months. The investment portfolio will
 remain sufficiently liquid to meet all operating requirements, which might be
 reasonably anticipated. This is accomplished by striving to have securities mature
 while cash is needed to meet anticipated demands (static liquidity). Additionally,

since all possible cash demands cannot be anticipated, the portfolio consists mainly of securities with active secondary or resale markets (dynamic liquidity).

Fiscal Prudence

When investing, reinvesting, purchasing, acquiring, exchanging, selling, or managing public funds, a trustee shall act with care, skill, prudence, and diligence under the circumstances then prevailing, including, but not limited to, the general economic conditions and the anticipated needs of the City, that a prudent person acting in a like capacity and familiarity with those matters would use in the conduct of funds of a like character and with like aims, to safeguard the principal and maintain the liquidity needs of the City.

Background

Staff provides Council with a monthly update to the Treasurer's Report. The Report presents the City's cash activity and investment portfolio and includes a reconciliation between investment balances and General Ledger. Specifically, the report provides information on the types of investments, dates of maturities, costs, the updated market value of securities, and rates of interest earned in the portfolio.

The City maintains a written investment policy in compliance with legal requirements of Government Code section 53600 and governs the investments made by the City. It is the policy of the City of Indian Wells to invest public funds in a manner that will provide maximum security with the highest investment return while meeting the daily cash flow demands of the City. Therefore, the investments purchased by the City are consistent with the City's investment policy and are allowable under the current legislation of the State of California.

The City invests in U.S. treasuries, federal agency securities, medium-term corporate notes, municipal bonds, federally insured certificates of deposit, and overnight cash investments. Criteria for selecting investments in the order of priority are (1) safety, (2) liquidity, and (3) yield.

ATTACHMENTS:

1. City Treasurer's Report

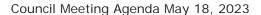
MONTH:	March 31, 2023			
27/22/2014	# Investment Type	Investment Description	Book Value	
iivestillelle.	Bank Checking & Sweep	Airestinent Description	DOOK VALUE	
1 2		Pacific Western Bank - Sweep **-**1117 Pacific Western Bank - Accts, Payable **-**3411	727,299.26 0.00	
3 6		Pacific Western Bank - Payroll **-**1752 Pacific Western Bank - Ambulance **-***7937	0.00	
7		Pacific Western Bank - Public Funds MMA **-***5064	15,144,79	
8		Union Bank of CA - Sweep Investment ***-***0121 US Bank Money Market - Investment	33,146.97	
9 10		US Bank Money Market - 4590 US Bank Money Market - 4591	3,607,900.06 18,688.24	
19		Petty Cash	2,000.00	
24	Managed Pool Accounts		22 222 222 2	4,404,179
21		Local Agency Investment Fund - City 98-33-385	23,738,080.31	23,738,080
464	Certificates of Deposit	Certificate of Deposit-Goldman Sachs Bank 38148PG43	250,000.00	E 1 X
465 473		Certificate of Deposit-Sallie Mae 795450N84 Certificate of Deposit-First National Bank of America 32110YLKS	250,000.00 248,000.00	
480		Certificate of Deposit-Discover Bank 254673UL8	250,000.00	
484 483		Certificate of Deposit-Comenity Capital Bank 20033AM86 Certificate of Deposit-USB Bank USA 90348JFF2	250,000.00 250,000.00	
498		Certificate of Deposit-USB Bank USA 903483FF2 Certificate of Deposit-RIA Federal Credit Union 749622AL0	249,000.00	
499		Certificate of Deposit-Capital One Bank 14042TAY3	247,000.00	100
501 512		Certificate of Deposit-BankWest 06652CHA2 Certificate of Deposit-BMW Bank North America 05580AVX9	249,000.00 250,000.00	
513		Certificate of Deposit-Nicolet Nation Bank 6540623Z2	250,000.00	
514 515		Certificate of Deposit-Live Oak Banking Company 538036LD4 Certificate of Deposit-Alma Bank 020080BX4	250,000.00 250,000.00	
516		Certificate of Deposit-Alma Bank 020080BX4 Certificate of Deposit-State Bank of India 856285TF8	248,000.00	
517		Certificate of Deposit-First Natl Bank of McGregor TX 32112UDF	249,000.00	
518 519		Certificate of Deposit-Centerstate Bank 15201QDE4 Certificate of Deposit-Northwest Bank 66736ABV0	248,000.00 249,000.00	
520		Certificate of Deposit-Encore Bank 29260MBE4	249,000.00	
521 522		Certificate of Deposit-First Freedom Bank 32027BAM9	249,000.00	
522 525		Certificate of Deposit-Pacific Western Bank 69506YRL5 Certificate of Deposit-Bank of Baroda 06063HMS9	248,000.00 249,000.00	
548		Certificate of Deposit-Toyota Financial Sqs Bank 89235MKY6	250,000.00	
550 557		Certificate of Deposit-Greenstate Credit Union 39573LBL1 Certificate of Deposit-Pentagon Federal Credit Union 70962LAS:	250,000.00 249,000.00	
558		Certificate of Deposit-Nelnet Bank, Inc 64034KAG6	250,000.00	
561		Certificate of Deposit-Beal Bank 07371AYE7	250,000.00	
562 574	10	Certificate of Deposit-Beal Bank USA 07371CE88 Certificate of Deposit-Austin Telco Fed Credit Union 052392BT3	250,000.00 250,000.00	
573		Certificate of Deposit-Capital One NA 14042RUJ8	250,000.00	
575		Certificate of Deposit-Synchrony Bank 87164XR65	250,000.00	7,481,000
523	Medium Term Corporate Notes	Wells Farqo 95001D6U9	1,000,000.00	
524 526		Bank of New York Mellon Corp 06406RAN7 Montebello CA Pens Oblig AA 612285AE6	1,007,859.94	
533		JP Morgan Chase Bank NA 46632FRU1	1,035,451.31 2,000,000.00	
538		JP Morgan Chase 48128G2Q2	1,000,000.00	
549 556		Bank of America MTN 06048WM31 Bank of America MTN 06048WM72	1,000,000.00	
570		Citiqroup Global Mkts 17330PJ83	2,000.000.00	10.043.311
527	Federal Agency Issues	Fed. Nat'l Mortgage Assoc. 3136G4C43	2 000 000 00	40
529		Fed, Farm Credit Bank 3133ELZ80	2,000,000.00	
530 532		Fed. Home Loan Mtg Corp 3134GWCG9 Fed. Nat'l Mortgage Assoc 3135GA2Z3	1,000,438.01 2.000,000.00	
534		Fed. Farm Credit Bank 3130AL3S1	1,000,000.00	
535		Fed. Farm Credit Bank 3130AL6G4	1,000,000.00	
536 539		Fed. Farm Credit Bank 3130AL638 Fed. Farm Credit Bank 3130ALDN1	2,000,000.00	
541		Fed. Farm Credit Bank 3130ALHZ0	1,000,000.00	
542		Fed. Farm Credit Bank 3130ALJ62	1,000,000.00	
544 546		Fed. Farm Credit Bank 3130ALMM3 Fed. Farm Credit Bank 3130ALW67	2,000,000.00 1,000,000.00	
551		Fed. Farm Credit Bank 3130AMW57	2,000,000.00	
552 553		Fed. Farm Credit Bank 3133EMH21	2,000,000.00	
553 554		Fed. Farm Credit Bank 3133EML67 Fed. Farm Credit Bank 3133EMN99	2,000,000.00	
555		Fed. Farm Credit Bank 3133EMW73	3,000,000,00	
559 560		Fed. Home Loan Bank 3130AOWF6 Fed. Home Loan Bank 3130AOWJ8	1,000,000.00	
563		Fed. Home Loan Bank 3130AQVJ8 Fed. Home Loan Bank 3130AQZ55	1,000,000.00	
565		Fed. Home Loan Bank 3130ARCV1	2,000,000.00	
564 566		Fed. Home Loan Mtg Corp 3134GXMX9 Fed. Home Loan Bank 3130ARGE5	1,000,000.00	
567		Fed. Home Loan Mtg Corp 3134GXQP2	1,000,000.00	
568		Fed. Home Loan Bank 3130AS3Z0	1,700,000.00	
569 571		Fed. Home Loan Bank 3134GXUM4 Fed. Home Loan Bank 3130ASS67	1,000,000.00	
572		Fed. Home Loan Bank 3130ASS91	1,000,000.00	41,700,438
	Municipal Bonds	Divon CA Unified School District 3EEEE 1996	ED1 707 FA	- 41,700,438
537 531		Dixon CA Unified School District 255651KY6 Natomas CA School District 63877NMM6	501,797.59 300,000.00	
				801,797
		Total Pooled Cash and Investments		\$ 88,168,806
-4- 4		Fair Value Increase (over cost)	/4F0 001	(3,827,57
tstanding i	tems	Outstanding Warrants/Wire Transfers Outstanding Payroll Warrants/Wire Transfers	(458,926.12) 138,027.71	
		Outstanding Outgoing ACH Payments Credit Card in Transit	100,878.42	
		Credit Card III Transit	2,572.22	
al Outstan	ding Items			(217,44)
		Reconciled Bank Balance		\$ 84,123,783

UNRESTRICTED FUNDS	March <u>2023</u>	March <u>2022</u>
GENERAL FUND		
101- GENERAL	\$ 13,294,339.23	\$ 9,926,406.60
TOTAL GENERAL FUND	13,294,339.23	9,926,406.60
RESTRICTED FUNDS		
SPECIAL REVENUE FUNDS		
202 - TRAFFIC SAFETY	10,079.43	1,279.89
203 - PUBLIC SAFETY 1/2 CENT SALES TAX	14,424.31	4,154.17
204 - MEASURE "A"	100,876.15	0.00
209 - F.A.M.D. #1	1,500,785.26	2,061,237.05
210 - SCAQMD (VEHICLE REG.)	14,037.38	14,406.23
211 - AB 3229 COPS FUNDING	49,796.41	0.00
214 - GAS TAX 2103 MAINTENANCE	9,888.24	0.00
215 - GAS TAX 2105 MAINTENANCE	6,953.32	0.00
216 - GAS TAX 2106 CONSTRUCT/MAINT	5,600.33	0.00
217 - GAS TAX 2107 MAINTENANCE	8,971.38	0.00
218 - GAS TAX 2107.5 ENG./ADMIN	0.00	500.50
219 - GAS TAX RMRA	81,964.26	303,785.56
228 - EMERG. UPGRADE SERVICES	5,077,546.58	3,886,135.22
247 - AB 939 RECYCLING FUND	363,047.23	480,352.56
248 - SOLID WASTE	159,850.01	238,662.90
251 - STREET LIGHTING DISTRICT 2000-1	15,644.45	14,370.84
253- INDIAN WELLS VILLAS OPERATIONS	1,660,554.81	1,399,039.81
254- MOUNTAIN VIEW VILLAS OPERATIONS	2,698,291.54	2,182,110.54
256- HOUSING AUTHORITY	11,750,322.60	14,261,288.35
271 - ELDORADO DRIVE LLMD	66,044.11	65,969.76
272 - MONTECITO/STARDUST LLMD	7,942.06	8,156.13
273 - CASA DORADO LLMD	1,499.00	1,342.20
274 - THE COVE LLMD	1,499.00	1,426.05
275 - SH 111/IWGR (ENTRANCE) LLMD	147,277.20	78,265.73
276 - CLUB/IW LANE LLMD	21,129.60	16,776.44
277 - COLONY LLMD	87,456.12	100,699.51
278 - COLONY COV ESTATES LLMD	53,368.80	61,136.32
279 - DESERT HORIZONS LLMD	1,499.00	16,846.43
280 - MOUNTAIN GATE LLMD	99,484.18	107,303.35
281 - MOUNTAIN GATE ESTATES LLMD	48,009.86	55,689.95
282 - VILLAGIO LLMD 283 - VAIDYA LLMD	247,440.02	287,695.19
	35,772.74 30,407.03	38,440.02
284 - CLUB, SOUTH OF 111 LLMD	30,407.92	28,958.26
285 - MONTELENA LLMD	83,024.88	88,386.41
286 - SUNDANCE LLMD 287 - PROVINCE LLMD	1,499.00	1,445.15
	101,550.00	99,261.78
288 - PROVINCE DBAD	559,460.79 25,122,997.97	585,371.79
TOTAL SPECIAL REVENUE FUNDS	25,122,997.97	26,490,494.09
CAPITAL PROJECT FUNDS	11 472 00	0.00
310 - PARK FACILITIES FEES	11,472.00	0.00
311 - TRANSPORTATION FACILITIES FEES	0.00	0.00
313 - RECREATION FACILITIES FEES	0.00	0.00
314 - PARK-IN-LIEU FEES	76,860.45	0.00
315 - CITYWIDE PUBLIC IMPROVEMENT FEE	0.00	112,113.00
316 - CAPITAL IMPROVEMENT	8,395,949.07	5,110,611.36
319 - ART IN PUBLIC PLACES	447,455.24	250,408.07
321 - HIGHWAY 111 CIRCULATION IMP FEE	37,208.70	0.00
TOTAL CAPITAL PROJECT FUNDS	8,968,945.46	5,473,132.43 Page 11 of 447

T:\Common\bank\Treasurer's Report\Cash10Mar 23 (2)

Page 11 of 447 9:38 AM5/11/2023

ESTRICTED FUNDS (Cont.)	March 2023	March 2022
REPLACEMENT FUNDS		
326 - BUILDINGS CAPITAL RESERVE	1,992,511.80	1,756,496.80
327 - BRIDGES CAPITAL RESERVE	1,791,718.00	1,806,132.00
328 - MEDIANS & PARKWAYS CAPITAL RESERVE	1,426,251.07	1,437,624.07
329 - STORM DRAINS CAPITAL RESERVE	720,432.00	725,970.00
330 - TRAFFIC SIGNALS CAPITAL RESERVE	591,375.00	596,579.00
331 - TECHNOLOGY CAPITAL RESERVE	540,147.00	544,817.00
332 - CITY STREETS CAPITAL RESERVE	19,654,062.00	19,809,789.00
333 - CITY VEHICLES CAPITAL RESERVE	123,879.00	124,999.00
350 - DISASTER RECOVERY RESERVE	292,129.00	0.00
TOTAL REPLACEMENT FUNDS	27,132,504.87	26,802,406.87
		0,00, 100.02
SUCCESSOR AGENCY FUNDS		
453 - DEBT SERVICE	5,162,003.00	8,373,265.81
456 - RDA OBLIGATION RETIREMENT	0.00	0.00
460 - INDIAN WELLS FINANCING AUTHORITY	277.98	0.00
TOTAL SUCCESSOR AGENCY FUNDS	5,162,280.98	8,373,265.81
ENTERPRISE FUNDS		
560 - INDIAN WELLS GOLF RESORT	1,264,806.49	1,500,000.00
TOTAL ENTERPRISE FUNDS	1,264,806.49	1,500,000.00
	1/204/000143	1/300/000100
INTERNAL SERVICE FUNDS	4 765 760 75	247.004.60
601 - OPEB BENEFIT FUND	1,765,760.75	317,984.69
TOTAL INTERNAL SERVICE FUNDS	1,765,760.75	317,984.69
RESERVE FUNDS		
602 - COMPENSATED ABSENCES	581,403.00	611,329.00
TOTAL RESERVE FUNDS	581,403.00	611,329.00
TRUST & AGENCY FUNDS		
732 - SPECIAL DEPOSITS	830,744.71	976,759.71
TOTAL TRUST & AGENCY FUNDS	830,744.71	976,759.71
TOTAL ALL FUNDS	84,123,783.46	80,471,779.20
FYCCAL ACENTS		
FISCAL AGENTS 253 - INDIAN WELLS VILLAS	107 067 53	E26 220 01
253 - INDIAN WELLS VILLAS 254 - MOUNTAIN VIEW VILLAS	187,867.52 435,768.29	526,330.91 1,075,603.99
	•	· · ·
453 - US BANK TRUSTEE - SUCCESSOR AGENCY DEBT SERVICE	1,188,886.55	17.69
460 - US BANK - INDIAN WELLS FINANCE AUTHORITY	11,228,274.31	0.00
560 - INDIAN WELLS GOLF RESORT	2,662,883.87	1,381,337.75
601 - PARS SECTION 115 TRUST - PENSION	864,656.65	917,851.02
601 - PARS SECTION 115 TRUST - OPEB TOTAL FISCAL AGENTS	209,863.03 16,778,200.22	0.00
TOTAL FISCAL AGENTS	16,778,200.22	3,901,141.36
TOTAL ALL FUNDS & FISCAL AGENTS	\$ 100,901,983.68	\$ 84,372,920.56
UNDECEDICATED FUNDS	42 204 222 22	0.000.400.00
UNRESTRICTED FUNDS	13,294,339.23	9,926,406.60
RESTRICTED FUNDS	87,607,644.45	74,446,513.96
	\$ 100,901,983.68	\$ 84,372,920.56 Page 12 of 447
T:\Common\bank\Treasurer's Report\Cash10Mar 23 (2)		9:38 AM5/11/2023





The City of Indian Wells **Portfolio Management Portfolio Summary** March 31, 2023

City of Indian Wells 44-950 Eldorado Drive Indian Wells CA 92210 (760)346-2489

	Par	Market	Book	% of		Days to	YTM	YTM
Investments	Value	Value	Value	Portfolio	Term	Maturity	360 Equiv.	365 Equiv.
Bank Certificates of Deposit	748,000.00	745,918.88	748,000.00	0.85	1,826	53	3,024	3,066
Managed Pool Accounts - LAIF	23,738,080.31	23,738,080_31	23,738,080,31	26.92	1	1	2.792	2.831
Money Market Sweep/Checking Account	4,404,179.32	4,404,179.32	4,404,179.32	5.00	1	1	3.909	3.963
Negotiable CD's	6,733,000.00	6,303,055.78	6,733,000,00	7.64	1,791	847	1.677	1.700
Medium Term Corporate Notes	10,000,000.00	9,192,870.00	10,043,311.25	11.39	1,456	730	1.696	1,719
Federal Agency Issues - Callables	41,700,000.00	38,699,915.00	41,700,438.01	47.30	1,649	1,024	1.361	1,380
Miscellaneous Securities - Coupon	800,000.00	750,930.00	801,797.59	0.91	1,449	625	0.653	0.662
	88,123,259.63	83,834,949.29	88,168,806.48	100.00%	1,111	639	1.944	1.971
Investments								

Total Earnings	March 31 Month Ending	Fiscal Year To Date	
Current Year	131,258.03	936,542.99	

Average Daily Balance

85,089,508.77

Effective Rate of Return

1.82%

The above hyestments are consistant with the City's investment policy and allowable under current legislation of the State of California. Investments were purchased using safety, liquidity, and yield as addition, cash flow from revenue and maturing investments will be sufficient to cover expenditures for the next six months. All securities are "Marked-to-Market" on a monthly basis.

Reporting period 03/01/2023-03/31/2023

Run Date: 04/19/2023 - 18:53

Portfolio CITY AP PM (PRF_PM1) 7,3,0 Page 13 of 447

The City of Indian Wells Portfolio Management Portfolio Details - Investments March 31, 2023

Page 1

CUSIP	Investment	# Issuer	Average Balance	Purchase Date	Par Value	Market Value	Book Value	Stated Rate		Days to Maturity	Maturity Date
Bank Certificates	s of Deposit										
32110YLK9	473	First National Bank of	America	07/20/2018	248,000.00	246,588.88	248,000.00	3,150	3.107	110	07/20/2023
38148PG43	464	Goldman Sachs Bank		04/25/2018	250,000.00	249,660,00	250,000.00	3.000	2.959	24	04/25/2023
795450N84	465	Sallie Mae		04/25/2018	250,000.00	249,670,00	250,000.00	3.050	3.008	24	04/25/2023
74	:	Subtotal and Average	973,806.45		748,000.00	745,918.88	748,000.00		3.024	53	
Managed Pool A	ccounts - LAIF										
SYS21	21	LAIF - City			23,738,080,31	23,738,080,31	23,738,080.31	2,831	2,792	1	
SYS23	23	LAIF - Redevelopmen	t		0.00	0.00	0,00	0.233	0.230	1	
		Subtotal and Average	23,302,596.44	_	23,738,080.31	23,738,080.31	23,738,080.31	2.5	2.792	1	
Money Market S	weep/Checking	g Account									
SYS1	1	Pacific Western Bank			727,299,26	727,299,26	727,299,26	0,250	0.247	1	
SYS6	6	Pacific Western Bank	Ambulance	07/01/2022	0.00	0,00	0_00		0.000	1	
SYS7	7	Pacific Western-Public	FundsMMA		15,144,79	15,144.79	15,144,79	2.800	2.762	1	
SYS8	8	US Bank Money Mark	et	07/01/2022	0.00	0,00	0,00		0.000	9	
SYS10	10	US Bank Money Mark	et-4591	08/30/2022	18,688.24	18,688,24	18,688.24	4.660	4,596	- 1	
SYS9	9	US Bank Money Mark	et-4590	08/30/2022	3,607,900.06	3,607,900.06	3,607,900.06	4.750	4.685	1	
SYS2	2	Pacific Western - Acc	Payable	07/01/2022	0,00	0,00	0,00		0.000	7	
SYS3	3	Pacific Western-Payro	oll "	07/01/2022	0.00	0,00	0,00		0.000	1	
SYS4	4	Union Bank-Checking			33,146.97	33,146,97	33,146.97	0.200	0,197	1	
SYS19	19	Petty Cash		07/01/2022	2,000.00	2,000.00	2,000.00		0.000	:1	
SYS5	5	WestAmerica Bank		07/01/2022	0,00	0,00	0,00		0.000	1	
		Subtotal and Average	1,533,712.04		4,404,179.32	4,404,179.32	4,404,179.32		3.909	1	
Negotiable CD's	i										
020080BX4	515	Alma Bank		03/31/2020	250,000.00	233,210.00	250,000.00	1.400	1,380	727	03/28/2025
052392BT3	574	Austin Telco Fed Cre	dit Union	09/21/2022	250,000.00	239,135,00	250,000.00	3.800	3.748	1,634	09/21/2027
06063HMS9	525	Bank of Baroda		07/22/2020	249,000.00	226,206.54	249,000.00	0.700	0,690	843	07/22/2025
06652CHA2	501	BankWest Inc.		07/26/2019	249,000.00	239,281_53	249,000_00	2,000	1_973	482	07/26/2024
07371AYE7	561	Beal Bank - Plano TX		02/23/2022	250,000.00	223,555,00	250,000.00	1.900	1.874	1,418	3 02/17/2027
07371CE88	562	Beal Bank USA		02/23/2022	250,000.00	223,555,00	250,000.00	1.900	1,874	1,418	02/17/2027
05580AVX9	512	BMW BANK NORTH	AMERICA	03/31/2020	250,000.00	233,937,50	250,000,00	1,550	1.529		03/31/2025
14042TAY3	499	Capital One Bank US	A NA	07/18/2019	247,000.00	238,853.94	247,000,00	2,300	0.000	452	2 06/26/2024
14042RUJ8	573	Capital One NA		09/21/2022	250,000.00	240,205.00	250,000.00	3,900	0.000		1 09/21/2027
15201QDE4	518	Centerstate Bank NA		04/30/2020	248,000.00	230,062,16	248,000.00	1.250	1,233	760	04/30/2025

Portfolio CITY
AP
PM (PRF_PM2) 7.3.0

Page 14 of 447

Run Date: 04/19/2023 - 18:53

The City of Indian Wells Portfolio Management Portfolio Details - Investments March 31, 2023

Page 2

CUSIP	Investment #	Issuer	Average Balance	Purchase Date	Par Value	Market Value	Book Value	Stated Rate		Days to Maturity	Maturity Date
Negotiable CD's	OSCOLO SOCIALISTA CA		Bulance					7,010			
20033AM86	484	Comenity Capital Bank		10/30/2018	250,000.00	247,675.00	250,000.00	3,450	3.40	3 212	10/30/2023
254673UL8	480	Discover Bank		10/03/2018	250,000.00	247,847.50	250,000,00	3,300	3.25	185 ز	10/03/2023
29260MBE4	520	ENCORE BANK		04/30/2020	249,000.00	238,666.50	249,000.00	1.150	1.13	395	04/30/2024
32027BAM9	521	First Freedom Bank		04/30/2020	249,000.00	238,534.53	249,000.00	1.100	1:086		04/30/2024
32112UDR9	517	First Natl Bank of McGr	egor TX	04/28/2020	249,000.00	231,353,37	249,000.00	1.350	1,33	2 758	04/28/2025
39573LBL1	550	Greenstate Credit Union	1	06/16/2021	250,000.00	220,320.00	250,000.00	0.900	0.88	3 1,172	06/16/2026
538036LD4	514	Live Oak Banking Com	pany	03/31/2020	250,000.00	233,110.00	250,000.00	1.400	1,38	2 730	03/31/2025
64034KAG6	558	Nelnet Bank, Inc.	•	02/02/2022	250,000.00	220,422.50	250,000.00	1.500	1.47	1,403	02/02/2027
654062JZ2	513	Nicolet National Bank		03/31/2020	250,000.00	233,132,50	250,000.00	1.400	1.38	2 730	03/31/2025
66736ABV0	519	Northwest Bank		04/30/2020	249,000.00	230,571.51	249,000.00	1,200	1.18	1 760	04/30/2025
69506YRL5	522	Pacific Western Bank C	A CD	04/30/2020	248,000.00	230,062.16	248,000.00	1.250	1.23	3 760	04/30/2025
70962LAS1	557	Pentagon Federal Cred	it Union	09/29/2021	249,000.00	216,986.07	249,000.00	0.900	0.88	3 1,277	09/29/2026
749622AL0	498	RIA Federal Credit Unio	n	06/24/2019	249,000.00	244,226.67	249,000.00	2.500	2.46	3 269	12/26/2023
856285TF8	516	State Bank of India NY,	NY CD	04/29/2020	248,000.00	231,780.80	248,000.00	1.600	1.57	3 759	04/29/2025
87164XR65	575	Synchrony Bank		09/23/2022	250,000.00	240,697.50	250,000.00	3,950	3.89	1,636	09/23/2027
89235MKY6	548	Toyota Financial Sgs B	k	04/22/2021	250,000.00	221,885.00	250,000.00	0.900	0.88	3 1,117	04/22/2026
90348JFF2	483	UBS Bank USA		10/30/2018	250,000.00	247,782.50	250,000.00	3.500	3,45	1 209	10/27/2023
	S	ubtotal and Average	6,733,000.00	,-	6,733,000.00	6,303,055.78	6,733,000.00		1.67	7 847	5
Medium Term Co	rporate Notes										
06048WM31	549	Bank of America MTN	A	05/28/2021	1,000,000.00	862,360.00	1,000,000.00	1.250	1.23	3 1,153	05/28/2026
06048WM72	556	Bank of America MTN		07/30/2021	1,000,000.00	839,510.00	1,000,000.00	1.200	1.18	4 1,216	07/30/2026
06406RAN7	524	Bank of New York Mell	on Corp	05/14/2020	1,000,000.00	929,470.00	1,007,859.94	1_600	1.19	0 754	04/24/2025
17330PJ83	570	Citigroup		07/29/2022	2,000,000.00	1,982,200.00	2,000,000.00	3.800	3.72	0 119	07/29/2023
48128G2Q2	538	JPMorgan Chase & Co		02/26/2021	1,000,000.00	883,500,00	1,000,000.00	0.800	0.78	9 1,062	02/26/2026
46632FRU1	533	JP Morgan Chase Bani	(NA	01/22/2021	2,000,000.00	1,749,740.00	2,000,000.00	0.700	0,69	0 1,027	01/22/2026
612285AE6	526	Montebello CA Pens O	blig AA	07/17/2020	1,000,000.00	950,420.00	1,035,451.31	2.503	0.81	9 792	06/01/2025
95001D6U9	523	Wells Fargo & Compar	у	04/30/2020	1,000,000.00	995,670.00	1,000,000.00	2.150	2,95	9 29	04/30/2023
	s	ubtotal and Average	10,044,097.46	(9)	10,000,000.00	9,192,870.00	10,043,311.25		1.69	6 730	i .
Federal Agency I	Issues - Callabi	les									
3133ELZ80	529	Fed. Farm Credit Bank		07/29/2020	2,000,000,00	1,845,120.00	2,000,000.00	0.580	0.57	2 850	07/29/2025
3133EMH21	552	Fed. Farm Credit Bank		06/17/2021	2,000,000,00	1,808,400.00	2,000,000.00	0.900	0.88		06/15/2026
3133EML67	553	Fed. Farm Credit Bank		06/22/2021	2,000,000.00	1,801,600,00	2,000,000,00	0.800	0.78		06/22/2026
3133EMN99	554	Fed. Farm Credit Bank		06/30/2021	2,000,000.00	1,856,000,00	2,000,000,00	0.740	0.73	,	06/30/2025
O LOOKINIA99	554	, call aim ordat bank		30,00,2021	2,000,000	.119300	-,,-30,00		9,0		

Portfolio CITY AP PM (PRF_PM2) 7.3.0

Run Date: 04/19/2023 - 18:53

Page 15 of 447

The City of Indian Wells Portfolio Management Portfolio Details - Investments March 31, 2023

Page 3

CUSIP	Investment #	Issuer	Average Balance	Purchase Date	Par Value	Market Value	Book Value	Stated Rate		Days to Maturity	Maturity Date
Federal Agency	Issues - Callable	s	Balance	Butte				Nate	11011 000	Macaricy	Date
3133EMW73	555	Fed. Farm Credit Bank		07/28/2021	3,000,000.00	2,705,970,00	3,000,000.00	0,870	0,858	1,214	07/28/2026
3130AL3S1	534	Fed. Home Loan Bank		02/17/2021	1,000,000.00	906,260,00	1,000,000.00	0.625	0.616	1,053	02/17/2026
3130AL6G4	535	Fed. Home Loan Bank		02/25/2021	1,000,000.00	905,050.00	1,000,000.00	0.600	0.592	1,061	02/25/2026
3130AL6J8	536	Fed. Home Loan Bank		02/24/2021	2,000,000.00	1,811,560_00	2,000,000.00	0.625	0.616	1,060	02/24/2026
3130ALDN1	539	Fed. Home Loan Bank		03/16/2021	2,000,000.00	1,817,800.00	2,000,000.00	0.800	0.789	1,080	03/16/2026
3130ALHZ0	541	Fed. Home Loan Bank		03/18/2021	1,000,000.00	924,420.00	1,000,000.00	0.530	0.523	809	06/18/2025
3130ALJ62	542	Fed. Home Loan Bank		03/24/2021	1,000,000.00	910,380.00	1,000,000,00	0.875	0.863	1,088	03/24/2026
3130ALMM3	544	Fed. Home Loan Bank		03/30/2021	2,000,000.00	1,826,940,00	2,000,000.00	1.000	0.986	1,094	03/30/2026
3130ALW67	546	Fed. Home Loan Bank		04/22/2021	1,000,000.00	912,790.00	1,000,000.00	1.100	1,085	1,117	04/22/2026
3130AMW57	551	Fed. Home Loan Bank		06/30/2021	2,000,000.00	1,819,720,00	2,000,000.00	0.650	0.967	1,186	06/30/2026
3130AQWF6	559	Fed. Home Loan Bank		02/25/2022	1,000,000.00	931,200.00	1,000,000.00	2.150	2.121	1,426	02/25/2027
3130AQWJ8	560	Fed. Home Loan Bank		02/24/2022	1,000,000.00	928,110.00	1,000,000,00	2,050	2.022	1,425	02/24/2027
3130AQZ55	563	Fed. Home Loan Bank		03/10/2022	1,000,000,00	942,090.00	1,000,000,00	2,500	2.466	1,439	03/10/2027
3130ARCV1	565	Fed. Home Loan Bank		03/28/2022	2,000,000.00	1,950,820.00	2,000,000.00	2.250	1.846	362	03/28/2024
3130ARGE5	566	Fed. Home Loan Bank		04/21/2022	1,000,000.00	955,060.00	1,000,000.00	3.000	2.959	1,481	04/21/2027
3130AS3Z0	568	Fed. Home Loan Bank		05/26/2022	1,700,000.00	1,662,515,00	1,700,000.00	3.000	2.959	605	11/26/2024
3130ASS67	571	Fed. Home Loan Bank		08/16/2022	1,000,000.00	984,020.00	1,000,000.00	4.500	4,438	1,598	08/16/2027
3130ASS91	572	Fed. Home Loan Bank		08/10/2022	1,000,000.00	975,520.00	1,000,000.00	4.000	3.945	1,592	08/10/2027
3134GWCG9	530	Fed. Home Loan Mtg (Согр	07/30/2020	1,000,000.00	929,520.00	1,000,438.01	0.650	0.621	760	04/30/2025
3134GXMX9	564	Fed. Home Loan Mtg (Corp	03/25/2022	1,000,000,00	960,210,00	1,000,000.00	2.200	2.170	724	03/25/2025
3134GXQP2	567	Fed. Home Loan Mtg (Corp	04/28/2022	1,000,000.00	973,060,00	1,000,000.00	3.030	2,988	758	04/28/2025
3134GXUM4	569	Fed. Home Loan Mtg (Corp	06/07/2022	1,000,000.00	980,220.00	1,000,000.00	3.050	3.008	433	06/07/2024
3136G4C43	527	Fed. Nat'l Mortgage As	SOC	08/14/2020	2,000,000,00	1,845,960.00	2,000,000.00	0.650	0,641	866	08/14/2025
3135GA2Z3	532	Fed. Nat'l Mortgage As	ssoc	11/17/2020	2,000,000,00	1,829,600.00	2,000,000.00	0.560	0,552	961	11/17/2025
	Sul	btotal and Average	41,700,446.24		41,700,000.00	38,699,915.00	41,700,438.01		1.361	1,024	
Miscellaneous S	Securities - Coup	on									
255651KY6	537	Dixon CA Unified Scho	ool Dist	02/18/2021	500,000.00	473,685.00	501,797.59	0.672	0.395	488	08/01/2024
63877NMM6	531	Natomas CA Sch Dist	AA Insured	10/01/2020	300,000,00	277,245.00	300,000.00	1.100	1.085	853	08/01/2025
	Su	btotal and Average	801,850.14		800,000.00	750,930.00	801,797.59		0.653	625	

Portfolio CITY AP PM (PRF_PM2) 7.3.0

The City of Indian Wells Portfolio Management Portfolio Details - Investments March 31, 2023

Page 4

CUSIP	Investment #	Issuer	Average Balance	Purchase Date	Par Value	Market Value	Book Value	Stated Rate	Fitch	YTM Da 360 Ma	-
	Tot	al and Average	85,089,508.77		88,123,259.63	83,834,949.29	88,168,806.48			1.944	639

Portfolio CITY AP PM (PRF_PM2) 7.3.0





2014, 2015, 2016, 2020 Series Portfolio Management Portfolio Summary March 31, 2023

City of Indian Wells 44-950 Eldorado Drive Indian Wells CA 92210 (760)346-2489

Total Earnings	March 31 Month Ending	Fiscal Year To Date						
Investments	2,484.77	2,484.77	2,484.77	100.00%	1	1	0.000	0.000
Money Market Sweep/Checking Account	2,484.77	2,484.77	2,484.77	100.00	1	1	0.000	0,000
Investments	Par Value	Market Value	Book Value	% of Portfolio	Term	Days to Maturity	YTM 360 Equiv.	YTM 365 Equiv.

Current Year
Average Daily Balance

0,00

0.00

Average Daily Balance

Effective Rate of Return

1,150,606.82

0.00%

V China

Kevin McCarthy, Agency Treasurer

Reporting period 03/01/2023-03/31/2023

Run Date: 05/02/2023 - 09:24

Portfolio 14A CP PM (PRF_PM1) 7,3.0 Report Ver. 7.3.6.1 Page 18 of 447

2014, 2015, 2016, 2020 Series Portfolio Management Portfolio Details - Investments March 31, 2023

Page 1

CUSIP	Investment	# Issuer	Average Balance	Purchase Date	Par Value	Market Value	Book Value	Stated Rate Fitch	YTM Days t	
Money Marke	et Sweep/Checking	Account								
SYS28	28	2014A Bonds Reserve		07/01/2022	0.00	0.00	0.00		0.000	1
SYS26	26	All Bond Series Principal		07/01/2022	154.70	154.70	154.70		0.000	1
SYS25	25	All Bond Series Interest		07/01/2022	0.08	0.08	0.08		0.000	1
SYS27	27	All Bond Series Debt Svo	;	07/01/2022	2,329.99	2,329.99	2,329.99		0.000	1
SYS24	1	Cost Of Issuance Escrov		07/01/2022	0.00	0.00	0.00		0.000	1
		Subtotal and Average	1,150,606.82		2,484.77	2,484.77	2,484.77		0.000	1
		Total and Average	1,150,606.82		2,484.77	2,484.77	2,484.77		0.000	1

Portfolio 14A CP PM (PRF_PM2) 7.3.0

Page 19 of 447





2015 A Bonds Portfolio Management Portfolio Summary March 31, 2023

City of Indian Wells 44-950 Eldorado Drive Indian Wells CA 92210 (760)346-2489

Investments	Par Value	Market Value	Bo Val		% of Portfolio	Term	Days to	YTM 360 Equiv.	YTM 365 Equiv.
Money Market Sweep/Checking Account	1.00	1.00		1.00	100.00	1	1	0.000	0.000
Investments	1.00	1.00	1	.00	100.00%	1	1	0.000	0.000
Total Earnings	March 31 Month Ending	Fiscal Year To	Date						
Current Year	0.00		0.00						
Average Daily Balance	1.00								
Effective Rate of Return	0.00%								
Kevin McCarthy, Agency Treasurer		<u></u> J							

Reporting period 03/01/2023-03/31/2023

Run Date: 05/02/2023 - 09:25

Portfolio 15A CP PM (PRF_PM1) 7.3.0 Report Ver. 7.3.6.1 Page 20 of 447

2015 A Bonds Portfolio Management Portfolio Details - Investments March 31, 2023

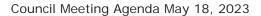
Page 1

CUSIP Money Marke	Investment #	Issuer	Average Balance	Purchase Date	Par Value	Market Value	Book Value	Stated Rate F		Days to Maturity	Maturity Date
SYS27	27	2015 A Reserve		07/01/2022	1.00	1,00	1.00		0.000	1	
SYS22	22	UBC Cost Of Issuance Es	crow	07/01/2022	0,00	0,00	0.00		0.000	1	
	Sub	ototal and Average	1.00		1.00	1.00	1.00		0.000	1	
		Total and Average	1.00		1.00	1.00	1.00		0.000	1	

Portfolio 15A CP PM (PRF_PM2) 7,3,0

Run Date: 05/02/2023 - 09:25

Page 21 of 447





2016 A Bonds Portfolio Management Portfolio Summary March 31, 2023

City of Indian Wells 44-950 Eldorado Drive Indian Wells CA 92210 (760)346-2489

Investments	– Par Value	Market Value	Book Value	% of Portfolio	Term	Days to Maturity	YTM 360 Equiv.	YTM 365 Equiv.
Money Market Sweep/Checking Account	1.00	1.00	1,00	100.00	1	1	0_000	0,000
	1.00	1.00	1.00	100.00%	1	1	0.000	0.000
Investments								
Total Earnings	March 31 Month Ending	Fiscal Year To Date			X.			
Current Year	0.00	0.00						
Average Daily Balance	1.00							
Effective Rate of Return	0.00%							
Valley								

Kevin McCarthy, Agency Treasurer

Reporting period 03/01/2023-03/31/2023

Run Date: 05/02/2023 - 09:26

Portfolio 16A CP PM (PRF_PM1) 7.3.0 Report Ver. 7.3.6.1 Page 22 of 447

2016 A Bonds Portfolio Management Portfolio Details - Investments March 31, 2023

Page 1

CUSIP	Investment #	Issuer	Average Balance	Purchase Date	Par Value	Market Value	Book Value	Stated Rate		Days to Maturity	Maturity Date
Money Marke	t Sweep/Checking Ad	count									
SYS28	1	UBC Cost Of Issuance Escro	w	07/01/2022	0.00	0,00	0.00		0.00) 1	
SYS33	2	Union Bank Reserve Accoun	ıt	07/01/2022	1.00	1.00	1,00	_	0.00	1	
	Subt	otal and Average	1.00		1.00	1.00	1.00		0.00	1	
		Total and Average	1.00		1.00	1.00	1.00		0.00	0 1	

Portfolio 16A CP PM (PRF_PM2) 7.3.0

Page 23 of 447





2020 A Bonds Portfolio Management Portfolio Summary March 31, 2023

City of Indian Wells 44-950 Eldorado Drive Indian Wells CA 92210 (760)346-2489

Investments		Par Value	Market Value		Book Value	% of Portfolio	Term	Days to Maturity	YTM 360 Equiv.	YTM 365 Equiv.
Money Market Sweep/Checking Account		1.00	1.00		1.00	100.00	1	1	0.000	0.000
Investments		1.00	1.00		1.00	100.00%	1	1	0.000	0.000
Total Earnings	March 31 Moi	nth Ending	Fiscal Yea	r To Date						
Current Year		0.00		0,00						
Average Daily Balance		1.00								
Effective Rate of Return Kevin McCarthy, Agency Tleasuer		0.00%								

Reporting period 03/01/2023-03/31/2023

Run Date: 05/02/2023 - 09:28

Portfolio 20A CP PM (PRF_PM1) 7.3.0 Report Ver. 7.3.6.1 Page 24 of 447


2020 A Bonds Portfolio Management Portfolio Details - Investments March 31, 2023

Page 1

CUSIP	investment #	Issuer	Average Balance	Purchase Date	Par Value	Market Value	Book Value	Stated Rate	Fitch	YTM D 365 Ma	•	Maturity Date
Money Marke	et Sweep/Checking Ad	count										
SYS1	1	2020 A Bonds COI		07/01/2022	0.00	0.00	0.00			0.000	1	
SYS2	2	2020 A Bonds Reserve		07/01/2022	1.00	1.00	1,00			0.000		
	Subt	otal and Average	1.00		1.00	1.00	1.00			0.000	1	
		otal and Average	1.00		1.00	1.00	1.00			0.000	1	

Portfolio 20A CP PM (PRF_PM2) 7,3,0

Page 25 of 447





2022 Bonds Portfolio Management Portfolio Summary March 31, 2023

City of Indian Wells 44-950 Eldorado Drive Indian Wells CA 92210 (760)346-2489

Investments	Par Value	Market Value	Book Value	% of Portfolio	Term	Days to Maturity	YTM 360 Equiv.	YTM 365 Equiv.
Money Market Sweep/Checking Account	11,228,274.31	11,228,274.31	11,228,274,31	100.00	1	1	0.000	0.000
	11,228,274.31	11,228,274.31	11,228,274.31	100.00%	1	1	0.000	0.000
Investments								
Total Earnings	March 31 Month Ending	Fiscal Year To Date						
Current Year	0.00	0.01						
Average Daily Balance	12,075,087.94			8				
Effective Rate of Return	0.00%							

Kevin McCarthy, Agency reasuer

Reporting period 03/01/2023-03/31/2023

Run Date: 05/02/2023 - 09:16

Portfolio 22 CP PM (PRF_PM1) 7.3.0 Report Ver. 7,3.6.1 Page 26 of 447

2022 Bonds Portfolio Management Portfolio Details - Investments March 31, 2023

Page 1

CUSIP	Investment #	Issuer	Average Balance	Purchase Date	Par Value	Market Value	Book Value	Stated Rate	Fitch	YTM Days 365 Matur	
Money Mark	et Sweep/Checking A	Account									
SYS2	2	2022 Bonds COI		07/01/2022	0.00	0,00	0,00			0,000	1
SYS4	4	2022 Bonds Interest		03/16/2023	256,748,26	256,748,26	256,748,26			0.000	1
SYS1	1	2022 Bonds Project F	und	07/01/2022	10,591,248.39	10,591,248.39	10,591,248.39			0.000	1
SYS5	5	2022 Bonds Redempt	ion Fund	03/16/2023	380,000.00	380,000.00	380,000.00			0.000	1
SYS3	3	2022 Bonds Payment	Fund	09/21/2022	277,66	277.66	277.66			0.000	1
	Sui	btotal and Average	12,075,087.94		11,228,274.31	11,228,274.31	11,228,274.31			0.000	1
		Total and Average	12,075,087.94		11,228,274.31	11,228,274.31	11,228,274.31			0.000	1

Portfolio 22 CP PM (PRF_PM2) 7,3,0

Page 27 of 447